Carbon Dots Dye-Sensitized Solar Cells Application

Babak Emdadi

Institute of Physics & Electronic of Khazar University, Azerbaijan emdadi.babak2021@khazar.org

Abstract

Carbon dots (CDs) are a series of non-dimensional carbon-based little particles, endowed with great photoluminescence, water-dissolved, good bio adaptability, and small toxicity. Carbon dots (CDs) are a unique class of fluorescent Nano materials, whose emissions can be tuned by manipulating the reaction conditions of their formation. Moreover, CDs act a significant duty in the transfer of electrons. On the one hand, the appropriate energy band value of CDs assists the charge segregation and transfer after the carbon point is excited. In addition, carbon dots depict explicit electrical conductivities analogous to graphene. An excellent utilization amount of fossil vigorhas led to the crisis of energy as well as the surroundings. Thus, it is an immediate duty to research renewable scavenging energy to dissolve these issues. In this paper, I've strived to classify the application of carbon dots in dye-sensitized solar cells in recent years and explained the mechanisms of improving the performance of carbon dots. Among them, solar energy is reliable to be the most promising renewable energy resource due to its fascinating properties such as being inexhaustible and environmentally friendly. The growth of solar cells is already in the third stage, and investigation focuses contain dye-sensitized solar cells. Dyesensitized solar cells make use of a similar sense, and light to electric power transformation efficiencies above 10% have been reached with DSCs.

Keywords: Dye-Sensitized Solar Cells, Solar Cells, Renewable energy, Carbon dots, solar energy

Introduction

Carbon Dots, a recent genre of functional nanocarbon family, have ushered in an expansion boom insomuch as they were firstreported (Xu et al., 2004) in 2004. Carbon dots (CDs) area series of non-dimensional carbon-based little particles, endowed with greatphotoluminescence, water-dissolved, good bio adaptability, and

small toxicity (Tang et al., 2012; Gupta et al., 2011; Liu et al., 2012; Limet al., 2015; Yuan et al., 2018; Baker et al., 2010; Gao et al., 2020). According to their excellent characteristics, these nanoparticles have obtained lots of profit for a broad span of applications including sensors (Zhu et al., 2013; Zhu et al., 2012), drug delivery (Karthik et al., 2013; Wang et al., 2013; Feng et al., 2016), light-emitting diodes (Yuan et al., 2018; Sun et al., 2015). Combinatorial approaches to carbon dots canbe organized into two classes: Top-Down and Bottom-Up methods (Zheng et al., 2015; Liu et al., 2011; Wu et al., 2018). Top-down ways, scatter huge carbon structures into small Nano scale carbon materials, including Arc-discharge, laser ablation electrochemicaloxidation. Bottom-up means using approaches such as microwave synthesis, thermal decomposition, hydrothermal treatment to compound CDs, which suggest exciting chances to control CDs with a good-defined molecular measure, form. Figure 1 demonstrates some joint provision ways and carbon dot topography.

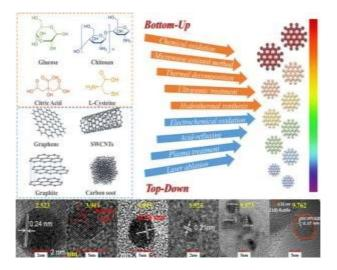


Figure 1. Precursors and preparation methods of carbon dots

Albeit, there are some significant problems in usual CDs procurement, practical measures have been suggested to unravel them. Carbonaceous aggregation during carbonization can be avoided by using electrochemical combinations, confined pyrolysis, or solution chemistry procedures (Gao et al., 2020). In conflict, with other nano carbons, carbon dots trait a high inherent photo- luminescence and premier photochemical attributes (Arcudi et al., 2017). Hence, the observed photoluminescence answer is not a singlesolution but a composition of at least two mechanisms from several sources. In terms of core factors, carbon dots have natural quantization effects. CDs and semiconductor oxide surfaces and on the electron

forwardingcharacteristics; Moreover, CDs act a significant duty in the transfer of electrons.

On the one hand, the appropriate energy band value of CDs assists the charge segregation and transfer after the carbon point is excited, thereby gaining a better photocurrent; On theother hand, the CDs can repress dark currentin the battery and impede electrons from being transferred from the semiconductor oxide to the electrolyte, therefore decreasing the mixture of electrons and redox couples. Carbon Dots are small nanoparticles compounded of sp2- or sp3-carbon spheres and wealthy in oxygen- and nitrogen containing functional groups (Stepanidenko et al., 2021). CDs evenfound some applications in agriculture, where they were used to ameliorate plant development and efficiency (Li et al., 2020). Due to the single visual and electronic attributes, water-solubility, good bio-adaptability, small toxicity, and strong chemical inertness (Lim et al., 2015; Ge et al., 2014; Baker., 2010; Liu et al., 2009; Zhao et al., 2008).

In addition, thin-film solar cells use materials with a great molarabsorptivity and straight energy bandstructure (Figure. 2).

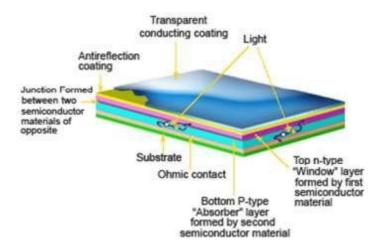


Figure 2. Structure of thin film solar cells

The benefits of these thin-film solar cells aretheir small thickness, low-cost (Gao et al., 2020). Now, the growth of solar cells is already in the third stage, and investigation focuses contain dye-sensitized solar cells (DSSCs), polymer solar cells,

perovskite solar cells, and quantum dot solar cells. As shown in Figure 3, it demands three substantial steps totransform sunlight into electricity:

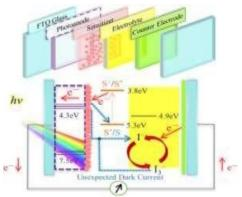


Figure 3. Structure and schematic diagram of chargetransfer in dye-sensitized solar cells.

Materials and methods

Carbon dots depict explicit electrical conductivities analogous tographene. With a quick expenditure of fossilfuels in the last years and resulting energy deficiencies, environmental contamination, and hothouse the result, tolerable energy transformation machines/technologies have gradually become usual themes of universal public extension. Great conductivities and electron tank properties permit CDs to serve as electron acceptors of light-attraction materials and interfacial modifiers for increased charge draw out/transport in solar cells (Hui et al., 2020). The concern in CDs is principally due to their optical characteristics. These nanomaterials do not importantly act as classical quantum dots and as such their optical attributes can be fully multiple. Indeed, their fluorescence is mostly related to the pioneers, response parameters, and combination scheme (Wen et al., 2016; Li et al., 2014). CDs may be organized from an abundance of pioneers and combination paths all of which straightly impact their chemical, physical and optical characters. Considering the microwavecombination of CDs, polarization rules the interplay among the precursors and solvents permitting the probability of organizing hydrophilic, hydrophobic, or amphiphilic bits (de Medeiros et al., 2019).

Energy is a fundamental subject and problem that all generations should be confronted withat present and in the future (Wu et al., 2015). For decades, emerging of novel systems and technologies to produce, supply, and usefully use solar power has been a persuasion to study recent procedures for the generation of pure power. Sun is a full, secure, inexpensive, and clean provenance of the vigor that can be straightly altered to electricity without generating contamination and environmental difficulties. An excellent utilization amount of fossil vigor has led to the crisis of energy as well as the surroundings. Thus, it is an immediate duty to research renewable scavenging energy to dissolve these issues. Among them, solar energy is reliable to be the most promising renewable energy resource due to its fascinating properties such as being inexhaustible and environmentally friendly.

A solar cell is an electronic system that straightly changes sunlight into electricity. Glory righting on the solar cell products both a current and a voltage to produce electric energy. This procedureneeds in the first step, a material in which theattraction of light increases an electron to a superior vigor case, and secondly, the motion of this premier force electron from the solar cell into an outer circuit. A diversity of solar cells have been improved and sections of them have been realized the industrial production.

Usually, solar cells can be organized into three generations according to the materials and technological improvement(Wu et al., 2015, Wu et al., 2017). The prominent usage of solar energy is solar photovoltaic transformation, which ismeant by the transformation of solar energy into electrical vigor using solar cells. Due to some important errors in crystalline silicon solar cells, people started to check thin-film solar cells, and so solar cells entered thesecond phase of expansion.

Recently, the third race solar cells mostly contain dye-sensitized solar cells (DSCs), organic/polymer solar cells (OSCs), perovskite solar cells (PSCs), and quantum dot (QD) based solar cells (Grätzel, M. 2009; Cheng et al., 2009; Günes et al., 2007; Carey et al., 2015; Nozik et al., 2010; Kojima et al., 2009; Hodes, 2013; Lee et al., 2012; Hagfeldt et al., 2010). In the previous two decades, third-generation solar cells have absorbed great investigation concern and undergone rapid progress (Figure. 4).

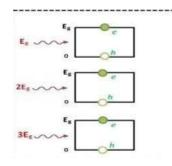


Figure 4. Schematic illustration of the generation of carriers under the excitation of photon energy traditional solar cell.

The utilization of solar vigor is boosting in homes as well. Residential appliances caneasily use electricity generated through solarpower. Besides this solar energy is running solar stoves to reserve hot water in residential places. In many places, solar energy is used for ventilation targets. It aids in running bathfans, floor fans, and ceiling fans in houses. Fans run mostly every time in a building to control humidity and odor and in homes to take the warmth out of the galley. It is possible to increase a serious amount of utility bills, to decrease these bills solar energy is used for ventilation aims.Subsequent-generation solar cells are possibly unlimitedly more helpful thanks to arecently discovered nanotube structure able of carrying electrical charges 100 million times more than precedent measured.

The majority of solar cells recently use silicon to suck up light, however, inefficiencies in the material have led erudite to foster carbonnanotubes that can be implemented to boost the light attraction abilities of common cells. Checking the third generation solar cells, of special interest, was concentrated on QD-based solar cells (Carey et al., 2015; Nozik et al., 2010; Kramer et al., 2011; Kamat et al., 2010; Kramer et al., 2014).

Dye-sensitized solar cell (DSSCs) is the first third-generation that has engrossed much consideration due to their low construction cost and great performance, flexibility in color, shape, and clear. Dye-sensitized solar cells (DSSCs) are a kind of solar cells that transform the sun's energy to electric vigor using a sensitizing dye (Wei, 2010; Ye et al., 2015). DSSCs based on natural dyes though are environmentally friends usually haverelatively low efficiencies. DSSCs fabricated using synthetic dyes on the other hand have relatively higher solar-to-electric energy conversion efficiency yet dyes frequently contain certain metals that are not environment friendly. Solar cells can be builtof one single layer of light-absorbing material (single-junction) or use numerous physical shapes (multi-junction) to catch the benefit from diverse absorption and charge segregation mechanisms. Solar cells can be organized into first, second, and third-generation cells.

Dye-Sensitized solar cells (DSSC), also somewhen referred to as dye- sensitized cells (DSC), are third-race photovoltaic (solar) cell that changes any seeming glory into electrical power. This novel category of progressed solar cells can be likened to artificial photosynthesis due to the way in which it imitates nature's attraction of light vigor (Figure. 5).

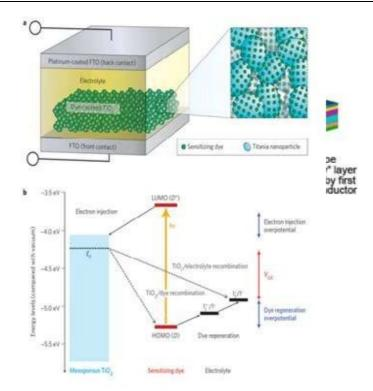


Figure 5. Dye-sensitized solar cell device schematicand operation

Conclusion

As a conclusion, we can obtain these prominent outcomes that, Carbon dots (CDs) are a type of null-dimensional carbon-based nanoparticles with excellent light-trapping capability, high optical absorption ability, and great inherent catalytic activity. Due to these beneficial characteristics, they have received eager regard from scholars in the field of optical devices. Carbon dots (CDs) are an important class of carbon-based phosphors. The application of carbon dots in dye-sensitized solar cells has boosted with constant steps recently. CDs may be organized from an abundance of pioneers and combination paths all of which straightly impact their chemical, physical and optical characters. CDs emit in different colors in terms of morphology and optical properties of the resulting nanoparticles, with a focus on the synthetic approaches allowing them to shift their emission to longer wavelengths. We further consider the formation of CD-based composite materials. The use of CDs in the field of optoelectronics is of great interest currently and has high development potential. Alongside the well-recognized advantages of CDs as cheap, nontoxic, environmentally friendly materials, a wide variety of the available synthetic

methods opens up an opportunity to produce CDs with the desired optical and electrical properties. Considering the microwavecombination of CDs, polarization rules the interplay among the precursors and solvents permitting the probability of organizinghydrophilic, hydrophobic, or amphiphilic bits. Solar energy is reliable to be the most promising renewable energy resource due to its fascinating properties such as beinginexhaustible and environmentally friendly. A solar cell is an electronic system that straightly changes sunlight intoelectricity. The utilization of solar vigor is boosting in homes as well. Residential appliances can easily use electricity generated through solar power. Dye- Sensitized solar cells (DSSC), alsosome when referred to as dye-sensitized cells(DSC), are third-race photovoltaic (solar) cellthat changes any seeming glory into electricalpower.

References

- Arcudi, F., Strauss, V., Đorđević, L., Cadranel, A., Guldi, D. M., & Prato, M. (2017). Porphyrin antennas on carbon nanodots: excited state energy and electron transduction. Angewandte Chemie International Edition, 56(40), 12097-12101.
- Baker, S. N., & Baker, G. A. (2010). Luminescent carbon nanodots: emergent nanolights. Angewandte Chemie International Edition, 49(38), 6726-6744.
- Baker, S. N., & Baker, G. A. (2010). Luminescent carbon nanodots: emergent nanolights. Angewandte Chemie International Edition, 49(38), 6726-6744.
- Carey, G. H., Abdelhady, A. L., Ning, Z., Thon, S. M., Bakr, O. M., & Sargent, E. H. (2015). Colloidal quantum dot solar cells. Chemical reviews, 115(23), 12732-12763.
- Cheng, Y. J., Yang, S. H., & Hsu, C. S. (2009). Synthesis of conjugated polymers for organic solar cell applications. Chemical reviews, 109(11), 5868-5923.
- de Medeiros, T. V., Manioudakis, J., Noun, F., Macairan, J. R., Victoria, F., & Naccache, R. (2019). Microwave-assisted synthesis of carbon dots and their applications. Journal of Materials Chemistry C, 7(24), 7175-7195.
- Feng, T., Ai, X., An, G., Yang, P., & Zhao, Y. (2016). Charge-convertible carbon dots for imaging-guided drug delivery with enhanced in vivo cancer therapeutic efficiency. ACS nano, 10(4), 4410-4420.
- Gao, N., Huang, L., Li, T., Song, J., Hu, H., Liu, Y., & Ramakrishna, S. (2020). Application of carbon dots in dye-sensitized solar cells: a review. Journal of Applied Polymer Science, 137(10), 48443.
- Ge, J., Lan, M., Zhou, B., Liu, W., Guo, L., Wang, H., ... & Han, X. (2014). A graphene quantum dot photodynamic therapy agent with high singlet oxygen generation. Nature communications, 5(1), 1-8.
- Grätzel, M. (2003). Solar cells to dye for. Nature, 421(6923), 586-587.
- Grätzel, M. (2009). Recent advances in sensitized mesoscopic solar cells. Accounts of chemical research, 42(11), 1788-1798.

- Günes, S., Neugebauer, H., & Sariciftci, N. S. (2007). Conjugated polymer-based organic solar cells. Chemical reviews, 107(4), 1324-1338.
- Gupta, V., Chaudhary, N., Srivastava, R., Sharma, G. D., Bhardwaj, R., & Chand, S. (2011). Luminscent graphene quantum dots for organic photovoltaic devices. Journal of the American Chemical Society, 133(26), 9960-9963.
- Hagfeldt, A., Boschloo, G., Sun, L., Kloo, L., & Pettersson, H. (2010). Dye-sensitized solar cells. Chemical reviews, 110(11), 6595-6663.
- Hodes, G. (2013). Perovskite-based solar cells. Science, 342(6156), 317-318.
- Hui, W., Yang, Y., Xu, Q., Gu, H., Feng, S., Su, Z., ... & Huang, W. (2020). Red-carbonquantum-dot-doped SnO2 composite with enhanced electron mobility for efficient and stable perovskite solar cells. Advanced Materials, 32(4), 1906374.
- Kamat, P. V., Tvrdy, K., Baker, D. R., & Radich, E. J. (2010). Beyond photovoltaics: semiconductor nanoarchitectures for liquid-junction solar cells. Chemical reviews, 110(11), 6664-6688.
- Karthik, S., Saha, B., Ghosh, S. K., & Singh, N. P. (2013). Photoresponsive quinoline tethered fluorescent carbon dots for regulated anticancer drug delivery. Chemical Communications, 49(89), 10471-10473.
- Kojima, A., Teshima, K., Shirai, Y., & Miyasaka, T. (2009). Organometal halide perovskites as visible-light sensitizers for photovoltaic cells. Journal of the american chemical society, 131(17), 6050-6051.
- Kramer, I. J., & Sargent, E. H. (2011). Colloidal quantum dot photovoltaics: a path forward. ACS nano, 5(11), 8506-8514.
- Kramer, I. J., & Sargent, E. H. (2014). The architecture of colloidal quantum dot solar cells: materials to devices. Chemical reviews, 114(1), 863-882.
- Lee, M. M., Teuscher, J., Miyasaka, T., Murakami, T. N., & Snaith, H. J. (2012). Efficient hybrid solar cells based on meso-superstructured organometal halide perovskites. Science, 338(6107), 643-647.
- Li, X., Zhang, S., Kulinich, S. A., Liu, Y., & Zeng, H. (2014). Engineering surface states of carbon dots to achieve controllable luminescence for solid-luminescent composites and sensitive Be2+ detection. Scientific reports, 4(1), 1-8.
- Li, Y., Xu, X., Wu, Y., Zhuang, J., Zhang, X., Zhang, H., ... & Liu, Y. (2020). A review on the effects of carbon dots in plant systems. Materials Chemistry Frontiers, 4(2), 437-448.
- Li, Y., Zou, X., & Zhao, C. (2015, September). Mg-Doped CdTeO3 Quantum Dot Sensitized Solar Cells. In International Conference on Advances in Energy, Environment and Chemical Engineering (pp. 848-854). Atlantis Press.
- Li, Y., Zou, X., & Zhao, C. (2015, September). Mg-Doped CdTeO3 Quantum Dot Sensitized Solar Cells. In International Conference on Advances in Energy, Environment and Chemical Engineering (pp. 848-854). Atlantis Press.
- Lim, S. Y., Shen, W., & Gao, Z. (2015). Carbon quantum dots and their applications. Chemical Society Reviews, 44(1), 362-381.
- Lim, S. Y., Shen, W., & Gao, Z. (2015). Carbon quantum dots and their applications. Chemical Society Reviews, 44(1), 362-381.

- Liu, R., Wu, D., Feng, X., & Müllen, K. (2011). Bottom-up fabrication of photoluminescent graphene quantum dots with uniform morphology. Journal of the American Chemical Society, 133(39), 15221-15223.
- Liu, R., Wu, D., Liu, S., Koynov, K., Knoll, W., & Li, Q. (2009). An aqueous route to multicolor photoluminescent carbon dots using silica spheres as carriers. Angewandte Chemie International Edition, 48(25), 4598-4601.
- Liu, S., Tian, J., Wang, L., Zhang, Y., Qin, X., Luo, Y & Sun, X. (2012). Hydrothermal treatment of grass: a low-cost, green route to nitrogen-doped, carbon-rich, photoluminescent polymer nanodots as an effective fluorescent sensing platform for label-free detection of Cu (II) ions. Advanced materials, 24(15), 2037-2041.
- Nozik, A. J., Beard, M. C., Luther, J. M., Law, M., Ellingson, R. J., & Johnson, J. C. (2010). Semiconductor quantum dots and quantum dot arrays and applications of multiple exciton generation to third-generation photovoltaic solar cells. Chemical reviews, 110(11), 6873-6890.
- Stepanidenko, E. A., Ushakova, E. V., Fedorov, A. V., & Rogach, A. L. (2021). Applications of Carbon Dots in Optoelectronics. Nanomaterials 2021, 11, 364.
- Sun, C., Zhang, Y., Sun, K., Reckmeier, C., Zhang, T., Zhang, X., ... & Rogach, A. L. (2015). Combination of carbon dot and polymer dot phosphors for white light-emitting diodes. Nanoscale, 7(28), 12045-12050.
- Tang, L., Ji, R., Cao, X., Lin, J., Jiang, H., Li, X., ... & Lau, S. P. (2012). Deep ultraviolet photoluminescence of water-soluble self-passivated graphene quantum dots. ACS nano, 6(6), 5102-5110.
- Tian, J., & Cao, G. (2013). Semiconductor quantum dot-sensitized solar cells. Nano reviews, 4(1), 22578.
- Wang, Q., Huang, X., Long, Y., Wang, X., Zhang, H., Zhu, R., & Zheng, H. (2013). Hollow luminescent carbon dots for drug delivery. Carbon, 59, 192-199.
- Wei, D. (2010). Dye-sensitized solar cells. International journal of molecular sciences, 11(3), 1103-1113.
- Wen, Z. H., & Yin, X. B. (2016). Excitation-independent carbon dots, from photoluminescence mechanism to single-color application. RSC advances, 6(33), 27829-27835.
- Wu, J., Lan, Z., Lin, J., Huang, M., Huang, Y., Fan, L., & Luo, G. (2015). Electrolytes in dye-sensitized solar cells. Chemical reviews, 115(5), 2136-2173.
- Wu, J., Lan, Z., Lin, J., Huang, M., Huang, Y., Fan, L., & Luo, G. (2015). Electrolytes in dye-sensitized solar cells. Chemical reviews, 115(5), 2136-2173.
- Wu, J., Lan, Z., Lin, J., Huang, M., Huang, Y., Fan, L., ... & Wei, Y. (2017). Counter electrodes in dye-sensitized solar cells. Chemical Society Reviews, 46(19), 5975-6023.
- Wu, X., Ma, L., Sun, S., Jiang, K., Zhang, L., Wang, Y., ... & Lin, H. (2018). A versatile platform for the highly efficient preparation of graphene quantum dots: photoluminescence emission and hydrophilicity–hydrophobicity regulation and organelle imaging. Nanoscale, 10(3), 1532-1539.
- Xu, X., Ray, R., Gu, Y., Ploehn, H. J., Gearheart, L., Raker, K., & Scrivens, W. A. (2004). Electrophoretic analysis and purification of fluorescent single-walled carbon nanotube fragments. Journal of the American Chemical Society, 126(40), 12736-12737.

- Ye, M., Wen, X., Wang, M., Iocozzia, J., Zhang, N., Lin, C., & Lin, Z. (2015). Recent advances in dye-sensitized solar cells: from photoanodes, sensitizers and electrolytes to counter electrodes. Materials Today, 18(3), 155-162.
- Yuan, B., Guan, S., Sun, X., Li, X., Zeng, H., Xie, Z & Zhou, S. (2018). Highly efficient carbon dots with reversibly switchable green–red emissions for trichromatic white lightemitting diodes. ACS applied materials & interfaces, 10(18), 16005-16014.
- Zhao, Q. L., Zhang, Z. L., Huang, B. H., Peng, J., Zhang, M., & Pang, D. W. (2008). Facile preparation of low cytotoxicity fluorescent carbon nanocrystals by electrooxidation of graphite. Chemical Communications, (41), 5116-5118.
- Zheng, X. T., Ananthanarayanan, A., Luo, K. Q., & Chen, P. (2015). Glowing graphene quantum dots and carbon dots: properties, syntheses, and biological applications. small, 11(14), 1620-1636.
- Zhu, A., Qu, Q., Shao, X., Kong, B., & Tian, Y. (2012). Carbon-dot-based dual-emission nanohybrid produces a ratiometric fluorescent sensor for in vivo imaging of cellular copper ions. Angewandte Chemie International Edition, 51(29), 7185-7189.
- Zhu, S., Meng, Q., Wang, L., Zhang, J., Song, Y., Jin, H & Yang, B. (2013). Highly photoluminescent carbon dots for multicolor patterning, sensors, and bioimaging. Angewandte Chemie, 125(14), 4045-4049.